ATLANTIS

▼ Dimension FR 3000: 53 x 211 mm FR 4000: 70 x 262.5 mm FR 5000: 90 x 330 mm ▼ Pipe joint bore Size: FR 3000: 1/4" , 3/8" FR 4000: 3/8" , 1/2" , 3/4" FR 5000: 3/4" , 1" Specification: G, PT, NPT ▼Gauge connection FR 3000: 1/8" NPT FR 4000: 1/4" NPT FR 5000: 1/4" NPT ▼Adjustable pressure range 0.05 to 0.85MPa ▼Max adjustable pressure 1.0Mpa ▼Operating temperature 5 to 60°C

Main specifications

Other Specifications

Aluminum die casting /

▼Container material

FR 3000 – 2000 L/min

FR 4000 – 4000 L/min

FR 5000 - 5500 L/min

20u / 40u (option)

▼ Drain function

Differential drain / Automatic drain

With overflow function

1.5MPa

▼Valve

▼ Filtering element roughness

▼Ensured pressure resistance

▼ Body material

Stainless steel

Polycarbonate

▼Rated flow

Features

- Filter +Regulator combined design
- With overflow function
- Attached with a mounting bracket
- Regulators come with a pressure gauge and protective cover
- Outsourcing parts were selected and tested very strictly to ensure its quality

Filter + Regulator Model: FR 3000/4000/5000

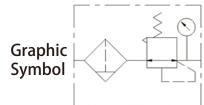
Introduction

FR units combined with pneumatic particulate / moisture separation gas line filters and adjustable pressure regulators are available for pneumatic gas line filtering and regulation applications all in a single convenient unit.



FR 3000/4000

FR 5000



Due to the variety of customization, the picture is only for reference, please confirm the actual item with our sales. (If there is any change on specification, please take the latest version as standard.)

How to order

	FR	3000		<u>2</u>	PT		<u>A</u>		AD
	Model	Туре	Code	Pipe joint bore size	Pipe joint bore spec.	Code	Body material	Code	Drain Type
	FR	3000	2:	1/4″	G	A:	Aluminum	DD:	Differential Drain
		4000	3:	3/8″	РТ	SS:	Stainless steel	AD:	Automatic Drain
		5000	4:	1/2″	NPT				
			6:	3/4″					
			10:	1″					
Order Example: <u>FR</u> - <u>3000</u> - <u>2</u> - <u>PT</u> - <u>A</u> - <u>AD</u>									

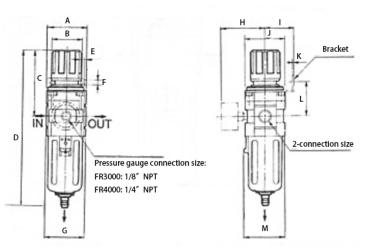
Other Requests:

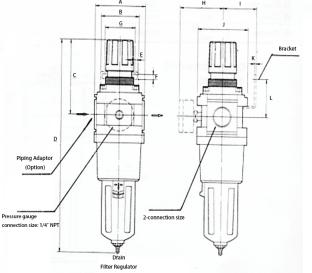
- Third party notarized documents
- Tag

Filtering element roughness: 40u

ATLANTIS®

Dimension





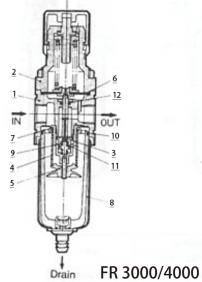
FR 3000/4000

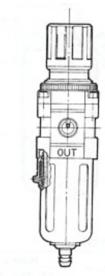
FR 5000

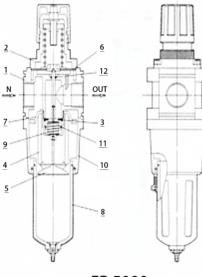
Model	Pipe joint bore	А	В	С	D	E	F	G	Н	l.	J	K	L	М
FR 3000	G1/4" , 3/8"	53	40	92.5	211	8	6.5	53	60.8	41	53	2.3	46	56
FR 4000	G3/8". 1/2", 3/4"	70	54	112	262.5	10.5	8.5	70	70.5	50	70	2.3	54	73
FR 5000	G3/4", 1"	90	70	120	330	10.5	8.5	54	75	47	90	2.3	63	х

Unit: mm

Detail assembly drawing







FR 5000

Main parts

No.	Part name	Material					
NO.		FR 3000	FR 4000	FR 5000			
1	Body	Aluminum die casting with platinum silver painting					
2	Bonnet	Polyaceta	Aluminum die castir	ng with black painting			

Spare parts

No.	Part name	Material						
NO.	Part name	FR 3000	FR 4000	FR 5000				
3	Body	Brass, NBR						
4	Bonnet	Bronze						
5	Baffle	ABS						
6	Diaphragm assembly	NBR						
7	Deflector	ABS						
8	Bowl assembly	Polycarbonate						
9	Valve spring Stainless steel							
10	Case O-ring NBR							
11	Valve O-ring	NBR						
12	O-ring	NBR						