Main specifications

▼Dimension

FRL 3000: 181 x 156.5 mm FRL 4000: 238 x 191.5 mm

FRL 5000: 300 x 267 mm

▼Pipe joint bore

FRL 3000: 1/4", 3/8"

FRL 4000: 3/8", 1/2", 3/4"

FRL 5000: 3/4", 1"

Specification: G, PT, NPT

▼Gauge connection

FRL 3000: 1/8" NPT

FRL 4000: 1/4" NPT

FRL 5000: 1/4" NPT

▼Adjustable Pressure Range

0.05 to 0.85MPa

▼Max Adjustable Pressure

1.0Mpa

▼Operating temperature

5 to 60°C

▼Recommended oil use

ISO VG 32

Other Specifications

▼Body material

Aluminum die casting / Stainless steel

▼Container material

Polycarbonate

▼ Rated flow

FRL 3000 - 1700 L/min

FRL 4000 – 3000 L/min

FRL 5000 – 4500 L/min

▼Filtering element roughness

25u

▼Max operating pressure

1.0MPa

▼Ensured pressure resistance

1.5MPa

▼ Drain function

Differential drain /

Automatic drain

▼Valve

With overflow function

Filter + Regulator + Lubricator Combination Units

Model: FRL 3000/4000/5000

Introduction

FRL combined with pneumatic particulate / moisture separation gas line filters, adjustable pressure regulators and lubricator. It has widely applied in pneumatic gas line filtering, regulation, and lubricating with all-in-one single convenient unit.



FRL 3000/4000

Features

Filter, Regulator and Lubricator combined design

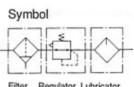




Attached with a mounting bracket

Regulators come with a pressure gauge and protective cover

Outsourcing parts were selected and tested very strictly to ensure its quality



Regulator Lubricator



FRL 5000

Due to the variety of customization, the picture is only for reference, please confirm the actual item with our sales. (If there is any change on specification, please take the latest version as standard.)

How to order

FRL 	<u>3000</u> 		<u>2</u> 	<u>PT</u> 		<u>A</u> 	<u>AD</u> 		
Model	Type	Code	Pipe joint bore size	Pipe joint bore spec.	Code	Body material	Code	Drain Type	
FRL	3000	2:	1/4″	G	A:	Aluminum	DD:	Differential Drain	
	4000	3:	3/8″	PT	SS:	Stainless steel	AD:	Automatic Drain	
	5000	4:	1/2"	NPT					
		6: 10:	3/4" 1"						

Order Example: FRL - 3000 - 2 - PT - A - AD

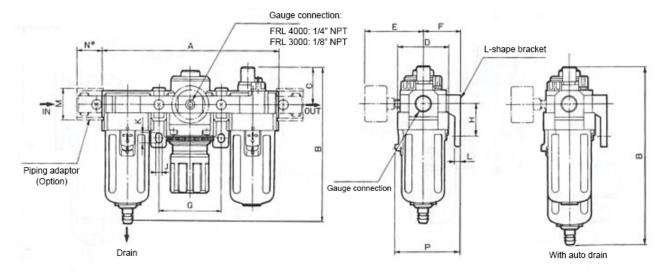
Other Requests:

Third party notarized documents

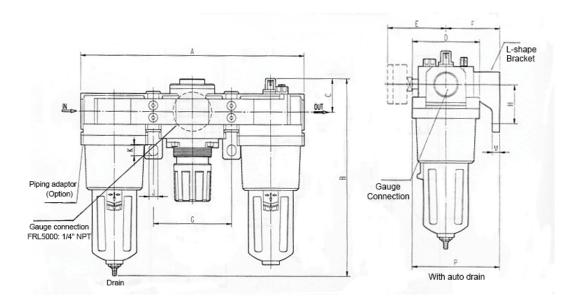
Tag

Inspection report (issued by Re-Atlantis)

Dimension



FRL 3000/4000



FRL 5000

Model	Pipe joint bore	Α	В	С	D	ш	щ	G	Ξ	- 1	J	K	L	M	N	Р	B (with auto drain)
FRL 3000	1/4", 3/8"	181	156.5	38	53	60.8	41	64	34	Х	7	11	7	34.2	36*	70.5	182
FRL 4000	3/8". 1/2", 3/4"	238	191.5	41	70	65.5	50	84	50	Х	9	13	7	42.2	33*	88	217
FRL 5000	3/4", 1"	300	267	45	90	75	70	105	50	х	12	15.5	-	50.2	-	100	297

Unit: mm

www.re-atlantis.com